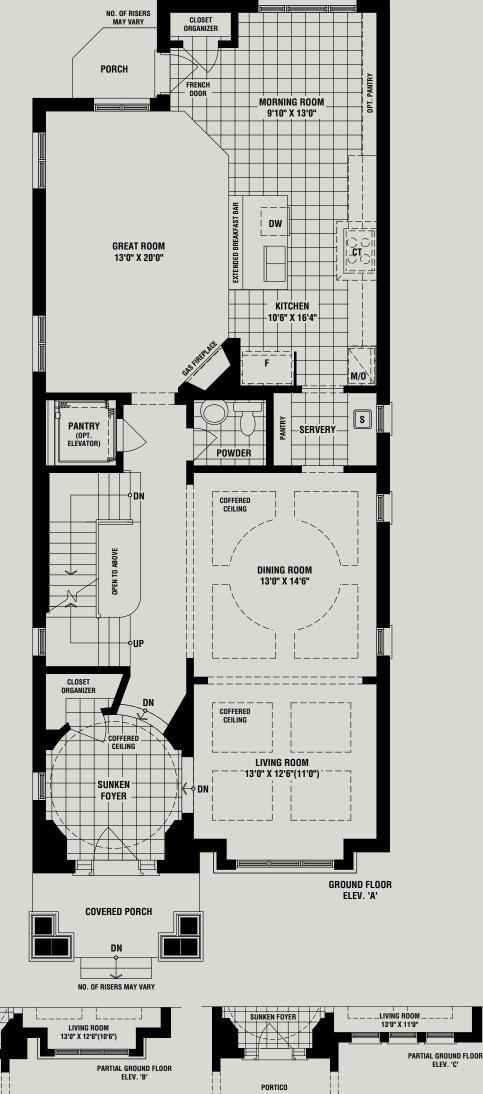


SUNKEN FOYER

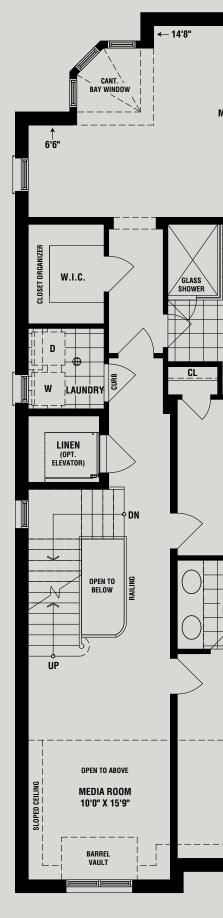
PORTICO

NO. OF RISERS MAY VARY

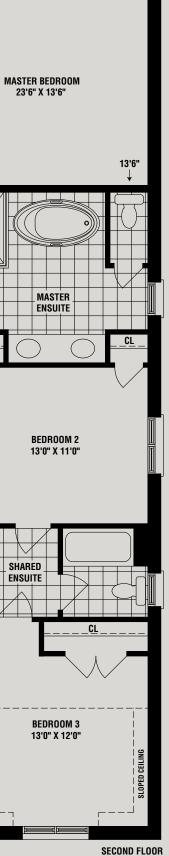


~

NO. OF RISERS MAY VARY



3766 sq. ft. { ELEV A } 3757 sq. ft. { ELEV B } 3751 sq. ft. { ELEV C }



## **EVANS RIDGE**

ELEV. 'A'

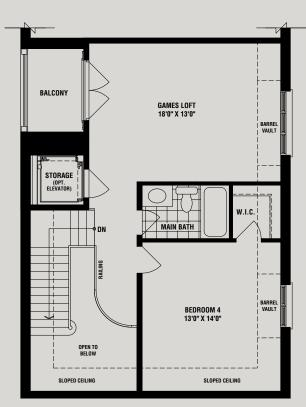
- { includes 118 sq. ft. finished foyer in basement }



OPEN TO ABOVE BEDROOM 3 13'0" X 11'6" MEDIA ROOM 10'0" X 15'9" VAULTED CEILING PARTIAL SECOND FLOOR ELEV. 'B' OPEN TO ABOVE BEDROOM 3 13'0" X 12'0" MEDIA ROOM 10'0" X 15'9"

LOFT PLAN Elev. 'A', 'B' & 'C'

PARTIAL SECOND FLOOR ELEV. 'C'



Materials, specifications, and floor plans are subject to change without notice. All house renderings are artist's conceptions. All floor plans are approximate dimensions. Actual usable floor space mayvary from the stated floor area. E. & O.E. 4005 4005