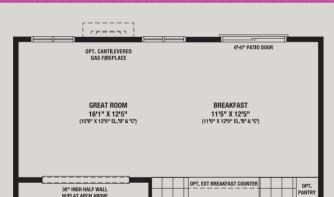
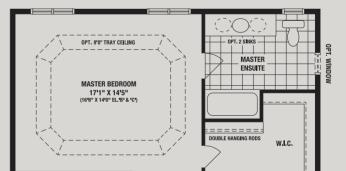
35' DETACHED HOMES ~ edenvale ~

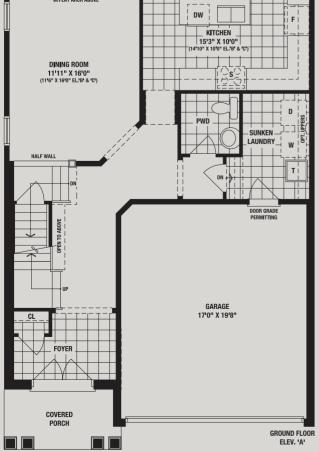
2520 SQ. FT. / 2485 SQ. FT. / 2490 SQ. FT.













aterials, specifications, and floor plans are subject to change without notice. All house renderings are artist's conceptions. All floor plans are approximate dimensions. Actual usable floor space may vary from the stated floor area. Some windows shown may be optional; see sales representative for details. E. & O.E